# Statistical results of the questions asked throughout the document

## Question 1:

Do you agree or disagree with Swale's General Principles of Consultation, set out in Statement 1 above? If you do not agree, which parts would you change and what, if anything, would you replace them with?

### Your opinion

	Questic	n responses:	9 (100.00%)
	% Total	% Answer	Count
Agree	66.67%	66.67%	6
Disagree	11.11%	11.11%	1
No Opinion	22.22%	22.22%	2
Total	100.00%	100.00%	9

## Question 2:

Do you think that the list of 'other consultation bodies and organisations' covers all of Swale's community and interest groups? If not, what group of people would you add?

#### Your opinion

ppinion?		Question	responses: 14	(100.00%)
		% Total	% Answer	Count
	Agree	28.57%	28.57%	4
	Disagree	35.71%	35.71%	5
	No Opinion	35.71%	35.71%	5
	Total	100.00%	100.00%	14

## Question 3:

Do you think that the table of consultation methods in Appendix 1 covers all of the possible consultation types? If not, what type of consultation method would you add?

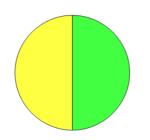


Question 4:

Do you agree with the consultation considerations in the table in Appendix 1?

#### Your opinion

Please state your opinion?



	Total	100.00%	100.00%	2
No Opinion		50.00%	50.00%	1
Disagree		0.00%	0.00%	0
Agree		50.00%	50.00%	1
		% Total	% Answer	Count

Question responses: 2 (100.00%)

Count

2

0

1

3

## Question 5:

Do you think that the table of consultation methods in Appendix 1 covers all of the possible consultation types? If not, what type of consultation method would you add?

#### Your opinion

## Question 6:

Do you agree with the consultation considerations in the table in Appendix 1?

#### Your opinion

Please state your opinion?



### Question 7:

Do you agree or disagree with the levels of community involvement for the list of planning documents in table Table 3 'The plan making process'? If not, which would you change and why?

## Your opinion

Please state your opinion?

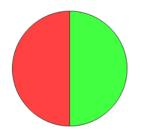


		Question responses:		5 (100.00%)	
		% Total	% Answer	Count	
Agree		40.00%	40.00%	2	
Disagree		40.00%	40.00%	2	
No Opinion		20.00%	20.00%	1	
	Total	100.00%	100.00%	5	

## Question 8:

Do you think that the opportunities to view and comment on a planning application are adequate? If not, what improvements would you suggest?

Your opinion Please state your opinion?

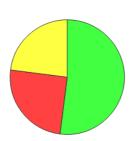


Question	Question responses:		
% Total	% Answer	Count	
50.00%	50.00%	3	
50.00%	50.00%	3	

	Total	100.00%	100.00%	6
No Opinion		0.00%	0.00%	0
Disagree		50.00%	50.00%	3
Agree		50.00%	50.00%	3
		20 1 0131	70 Answer	Count

# Overall analysis (all questions combined):

### Your opinion Please state your opinion?



	Question responses:		48 (62.34%)	
	% Total	% Answer	Count	
Agree	32.47%	52.08%	25	
Disagree	15.58%	25.00%	12	
No Opinion	14.29%	22.92%	11	
[No Response]	37.66%		29	
Total	100.00%	100.00%	77	